

BHN China Presentation



Contents:

- 1. Development of China Market
- 2. Field Reports
- 3. KenTao Lab



Our mid-term goals:

- 1. On eligible crops, completely replace regular fertilizers in fertigation market.
- 2. Pursue a specific market share based on region, crop and product, achieving a relative (not absolute) sale target.
- 3. The ultimate objective of marketing is spreading application method of products and long-term potential benefits. March forward on a predetermined path, avoiding sales-orientation.



A Farmers Meeting





Field Visit







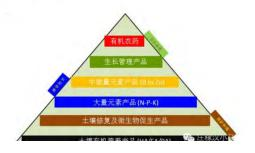
优马--踏遍神州寸土金,驰骋 万里优马心

2016-04-03 庄稼汉小马

资料二、产品介绍



优马农业产品具体可分为六类:



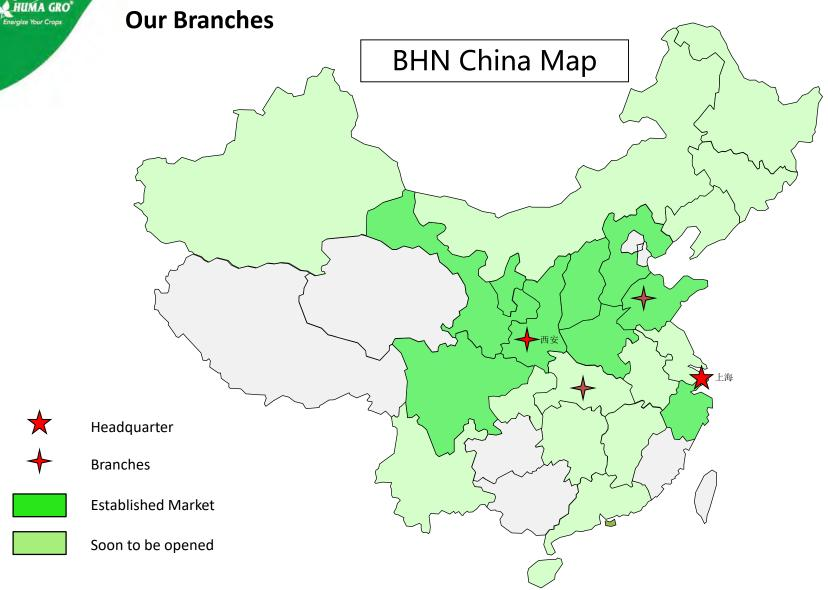




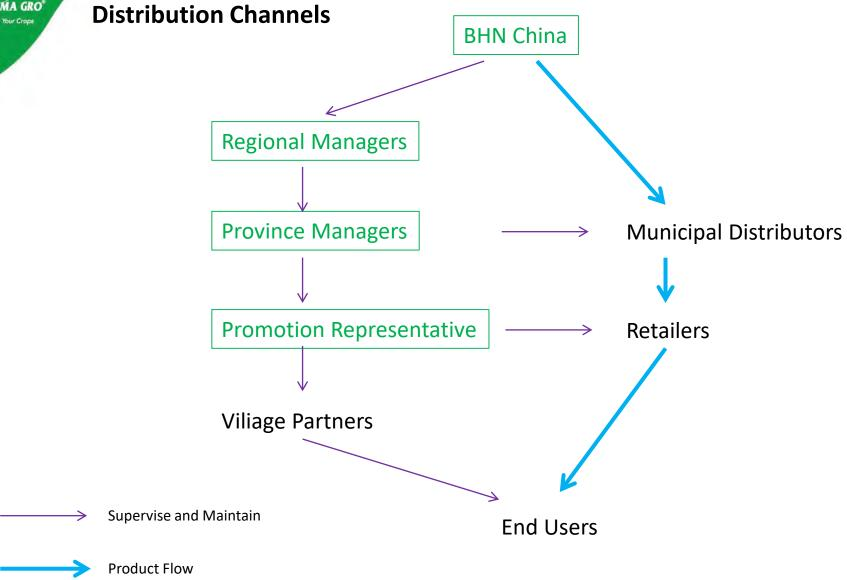
Wechat Subscription Accounts













Huma Gro Fertilizer Programs





















Huma Gro Grape Program

Timing	Timing Products		Notes
	Foliar	Soil (per ha)	
Sprout	VITOL II 300-500 times dilution, spray on branches and trunk, once every week, 2-3 times.	SUPER PHOS 15L + Gaishi (calcium and magnesium nitrate)75kg + UAN 75kg	 Improve quality of buds, promote sprout; Promote root growth; Activate soil.
Flowering	VITOL II 100 times dilution, spray on bunches, 1-2 times.	SUPER PHOS 15L + Gaishi 5kg, apply twice with an interval of 15 days	 Guarantee a perfect bunch shape; Promote flowering; Improve fruit setting.
Fruit sizing	CALCIUM 500 time dilution, spray on leaves, once every half month, for twice.	SUPER K 30L + UAN 150kg , after 15 days, SUPER K 15L + Gaishi 75kg	 promote fruit sizing; Accelerate coloring; Smooth fruit surface .
Pre-mature	JACKPOT 1000 times dilution + CALCIUM 500 time dilution, spray on leaves 7-21 days before harvest, 2-3 times with an interval of 7 days.	SUPER K 30L + Gaishi 75kg, apply twice with an interval of 20 days	 Increase fruit weight and quality; Harvest 3-7 days earlier; Improve shelf life.

10



Huma Gro



Regular Fertilizers



11





Huma Gro Apple Program

Timing	Products		Notes	
	Foliar (per ha)	Soil (per ha)		
Base fertilizer		manure fertilizer 45-60 tons + Urea 150kg + DAP 225kg	if the target yield is higher than 52 tons, add 2 tons manure for every extra 1 ton yield.	
sprout	VITOL II 1.5L	SUPER PHOS 15L + UAN 45kg + 7.5L SUPER K	Better sprout vigor and cold resistance	
Right before flowering	SUPER PHOS 15L + Gaishi 75kg + SUPER K 7.5L	BREAKOUT 1.5L + BORON 0.5L, spray twice	Promote flowering	
Fruit sizing	CALCIUM 1.5L	SUPER K 15L + SUPER PHOS 500ml + Gaishi 45kg	Promote fruit sizing Ensure a better apple shape	
Pre-mature	JACKPOT 3L + CALCIUM 1.5L	SUPER K 45L + Gaishi 75kg	Accelerate coloring	
After harvesting		FULVI PRO 45kg + Gaishi 45kg + SUPER PHOS 15L	Restore tree vigor	





Huma Gro



Regular



Regular



BREAKOUT
Apple flowering assistant

Breakout 500 times dilution spray twice:

The first time: when red color appears on

flower bud

The second time: when king flower opens



KenTao Lab









Oustise View

Inside the lab







Chemical room

Office

Air cleaning uint





Leaf Analysis

- 1) Leaf Nitrogen
- 2) Leaf Phosphorus
- 3) Leaf Potassium
- 4) Leaf Calcium
- 5) Leaf Magnesium

.



Soil Analysis

- 1) Soil PH
- 2) EC
- 3) Soil Phosphorus
- 4) Soil Nitrogen
- 5) Soil Potassium

• • • • •





Sap K content







Soil pH



Sugar content



Soil density

Water EC

Soil EC



Thanks
For
Listening!

